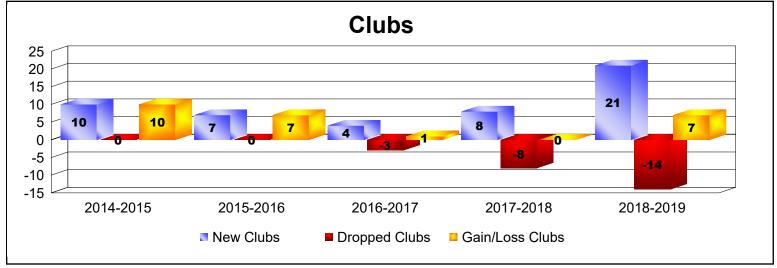
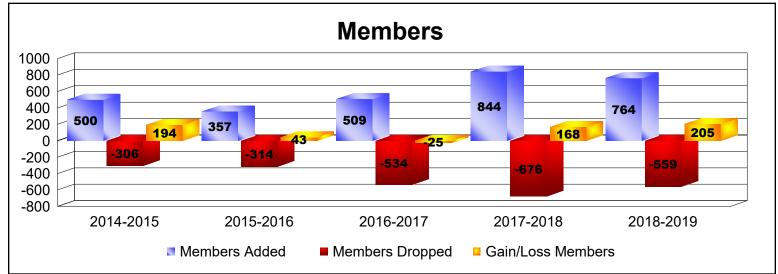
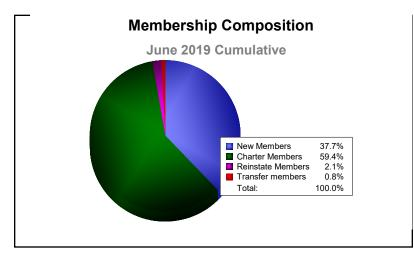
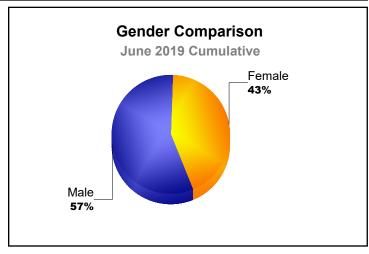
District 404 A1 As of June 2019 Cumulative

Year	New Clubs	Dropped Clubs	Gain/ Loss Clubs	New Members	Charter Members	Reinstate Members	Transfer Members	Total Member Added	Total Members Dropped	Gain/ Loss Members
2014-2015	10	0	10	240	249	4	7	500	-306	194
2015-2016	7	0	7	191	150	13	3	357	-314	43
2016-2017	4	-3	1	381	102	15	11	509	-534	-25
2017-2018	8	-8	0	469	273	92	10	844	-676	168
2018-2019	21	-14	7	288	454	16	6	764	-559	205
Average	10	-5	5	314	246	28	7	595	-478	117









MBR0065 Page 1 of 1 10/23/2019 1:29:20PM